


Richersons

Enterprise Limited



FIBERGLASS DOORS





FIBERGLASS

DOORS

Nan Ya fiberglass doors and composite mouldings combine modern technology with functionality and style. Nan Ya Plastics Corporation is the largest company in the Formosa Plastics Group, a world leader in plastics innovation and manufacturing. Since 2005, Nan Ya has revolutionized the door industry worldwide with water resistant technology, composite door frame components, and the development of the highest quality fiberglass doors available today.

National distribution in Canada is provided by Richersons Enterprises in Langley, BC; and Richmond Hill, ON and West Four Group of Companies Inc., with centers in Calgary, AB; Saskatoon, SK; Winnipeg, MB. Combined space of over 180,000 sq. ft. coast to coast allows us to provide the largest assortment of in-stock products, partnered with exceptional service to meet the needs of Canadian door manufacturers.

TABLE OF CONTENTS

Built for the Canadian Climate	4
Brush Stroke Collection	
Neulite Brush Black 1-lite	
Neulite Brush Black 3/4-lite	
Neulite Brush White 1/4-lite	10
Textured Collection	
Modern Teak	
Teak Flush	
Mahogany Woodgrain Fir	10
Traditional 2 Bottom Panels Factory Glazed	18
Shaker 3 Bottom Panels Open & Beaded	
Shaker 3 Lites Solid	
Open & Beaded Collection	
Traditional Oak	24
Neulite Smooth	26
Narrow Lite	
4 Lite (Sydney)	30
Brush Stroke Collection	
8ft 2 Panel	32
Classic Collection	
0ak	34
Smooth White	38
Composite Jambs & Accessories	42
Features	44
Size Availability	
Smooth & Textured	46
Open & Beaded	
Craftsman, Teak & Mahogany	48
Brush Stroke	
8' Fiberglass	50





BUILT FOR THE

CANADIAN CLIMATE

Unsurpassed vertical integration and ISO 9001 / ISO 14000 monitored manufacturing processes help support the R&D team.

- High impact compression moulded fiberglass skins are "weatherproof" and will not delaminate, corrode, mold or mildew. Nan Ya fiberglass doors also do not dent, rust, warp, crack, split, splinter, or rot and are very easy to keep clean.
- Waterproof composite stiles and rails are sealed and beautifully finished to protect all edges of the door from moisture penetration which could harm the inner insulation. The composite material will not delaminate or splinter and boasts twice the screw-holding capacity of typical wood-edge doors. The top and bottom rails are also composite components that prevent water seepage, are easy to trim and pre-machined to accommodate the bottom weather sweep. This patented innovation protects every Designer Arch fiberglass door from moisture infiltration.
- Full length lock block and more internal structure than any door of its kind in North America. This structural reinforcement also ensures added security against forced entry and provides incomparable stability.
- Guaranteed. Nan Ya backs every door with a 25 year limited manufacturer's warranty. Not only do they stand behind any manufacturing defects, they also warrant against 'thermal bow'.





NEULITE BRUSH BLACK ONE-LITE

TEXTURED FIBERGLASS

Direct glazed with insulated 1" glass to streamline installation and minimize the risk of seal failure. The shaker-style glass stops offer a sophisticated, modern, and refined look.

The pre-pigmented brush texture skin in trendy black colour reduces the time and labor required for door finishing and demands minimal maintenance over time.

This collection is available in two standard heights and a variety of widths. Matching sidelites and optional SDL are also available to meet your requirements.



BK10(79") / BK11(95") 29 ¾, 31 ¾, 33 ¾, 35 ¾ X 79, 95

 $^{^{\}ast}$ For glass options (Low-E, Translucent & Mini-Blinds), please consult the program offering.





NEULITE BRUSH BLACK 3/4-LITE

TEXTURED FIBERGLASS

The 3/4-lite collection maintains the same features and benefits as the direct glazed 1" glass and black pre-pigmented brushed texture skin found in its One-lite counterpart. The bottom recessed panel exhibits a deep profile that creates a prominent shadow line, contributing to an ultra-modern aesthetic.

Optional SDL can be added to the panel to achieve a tailored appealing that meets your specifications.



BK27(79") / BK28(95") 29 ¾, 31 ¾, 33 ¾, 35 ¾ X 79, 95

^{*} For glass options (Low-E, Translucent & Mini-Blinds), please consult the program offering.





NEULITE BRUSH WHITE 1/4-LITE

TEXTURED FIBERGLASS

Every home deserves a distinctive look. The Craftsman style blends rustic charm with clean, straight lines and minimal decoration, making it the ideal door for homes featuring natural stonework, wood beams, or columns. The direct glazed I" glass allows the perfect amount of natural light to enter the home. The option of translucent glass provides the desired privacy. The brush-textured door skin comes in white, which can readily be finished in a stain or paint color that matches your taste. Optional SDLs are available to create the appearance of divided lites.



BW3N 31 ³/₄, 33 ³/₄, 35 ³/₄ X 79, 83

 $[\]ensuremath{^*}$ For glass options, please consult the program offering and the corresponding price list.





MODERN TEAK

TEXTURED FIBERGLASS

Long praised for its natural beauty and endurance to the elements, teak has become one of the most valued wood species on the planet. This modern fiberglass teak design is perfect for contemporary or traditional design.

Though the teak series is beautiful with any hardware combination, European styling is achieved when paired with an architectural door pull and deadbolt combination.

When ordered, these slabs arrive as a light almond colour to accept paint or gel stain.



TG71 31 ³4, 33 ³4, 35 ³4 X 79, 84



TEAK FLUSH

TEXTURED FIBERGLASS

As a continuation of our popular Teak design, the **Teak Flush** fiberglass door adds a contemporary but classic touch to any entranceway.

Achieve a fresh and distinctive look by adding a few simple grooved lines or stainless-steel decorative elements.



TGO7 / TGO0(79") & TGO1(95") 31 ³/₄, 33 ³/₄, 35 ³/₄, 41 ³/₄ X 79, 84, 95



MACHINE GROOVED STAINLESS-STEEL ELEMENTS * This value-added work is only available in Ontario.





MAHOGANY

TEXTURED FIBERGLASS



RG12 35 ¾ X 79



RG22 35 ¾ X 79



RG26 8'0 HEIGHT 35 3/4 X 95

RUSTIC MAHOGANY

The mahogany woodgrain series emulates the beauty of natural hardwood. Perfect for Tuscan or Spanish inspired architectural style, providing maximum privacy with no glass requirement. Stain or paint the fiberglass doors to achieve an individualized look.



FIR WOODGRAIN

FACTORY GLAZED



35 ¾ X 79



13 ¾ X 79



SG39 SMOOTH WHITE 35 ¾ X 79



SS39 13 ³/₄ X 79

OPTIONAL ACCESSORIES

Optional door accessories include a four block dentil shelf, and three or six lite SDL kits-sold separately.



6 LITE SIMULATED DIVIDED LITE (SDL) KIT



3 LITE SIMULATED DIVIDED LITE (SDL) KIT



2 LITE SIDELITE SIMULATED DIVIDED LITE (SDL) KIT

FACTORY INSTALLED GLASS

These Craftsman doors include a custom factory glazed glass insert.



LOW E



SPRING GLASS

^{*} Consult each regional warehouse for program offering and product availability.





FIR WOODGRAIN

SHAKER CRAFTSMAN 3 BOTTOM panels

OPEN & BEADED



FG4H FIR GRAIN 31 34, 33 34, 35 34 X 79



SG4H SMOOTH WHITE 31 3/4, 33 3/4, 35 3/4 X 79

^{*} A snap-on one-piece frame is included with the product purchase.



NEW SHAKER MODELS

3 LITES SOLID

Sharp and sleek contemporary design complements today's home decor trends.

High definition embossed panels provide deep and vivid shadow lines. The rich, elegant Fir grain pattern makes painting and staining a breeze.



FG3J / FG30 FIR GRAIN 31 34, 33 34, 35 34 X 79



SG3J / SG30 SMOOTH WHITE 31 3/4, 33 3/4, 35 3/4 X 79





OPEN & BEADED

TRADITIONAL OAK & SMOOTH WHITE

Open & beaded fiberglass slabs feature sleek lines, providing the perception of a more enhanced viewing area. Smooth white or oak woodgrain slabs are consistent from door edge to glass, incorporating the glass directly into the door and creating a clean, uninterrupted look.

The slab is manufactured as an open and beaded mould with removable glass stops and an opening to accept a glass insert that can be interchanged in an event of glass failure or a change of home owner's taste. The flush glazing keeps the unit water and weather resistant for years to come.




INTEGRATED FLUSH GLAZED GLASS FRAME



TRADITIONAL PROFILE FRAME



WG12 OAK WOODGRAIN 29 3/4, 31 3/4, 33 3/4, 35 3/4 X 79, 95



SG12 SMOOTH WHITE 29 ¾, 31 ¾, 33 ¾, 35 ¾ X 79 ,95

^{*} Sidelite options available. Refer to p. 47

NEULITE FLUSH

GLAZED

The insulating effect of your doors has a direct impact on how your rooms feel. Our glazing options provide not only a beautiful entry, but also a reliable barrier against the heat and damaging rays of the hot sun. Each double pane Low-E glass option provides Argon gas filled insulation to prevent the transfer of heat, keeping heat in during the winter and out during the summer. Available glass options are designed to reflect ultraviolet light, not only keeping interiors cooler or warmer, but also protecting interior furnishings from fading. Warm edge spacers help to keep the panes at the correct distance apart while reducing heat flow and preventing condensation.

HYDROSHIELD PROTECTION

Crafted with Hydroshield Technology, every Richersons Open & Beaded door contains the best combination of performance, durability, security and appearance.

Richersons Open & Beaded doors are precision engineered to provide protection against water infiltration. The specially engineered composite material will never absorb water, eliminating the problems commonly associated with wood and metal doors.



NEULITE SG10(79") & SG11(95") 29 ³⁄₄, 31 ³⁄₄, 33 ³⁄₄, 35 ³⁄₄ × 79, 83, 95







SIMULATED DIVIDED LITES (SDL)

Simulated divided lites give you the classic look and feel of a true divided lite door. 100% composite SDL bars are fixed directly to the glass and can be ordered with or without grilles between the glass. 1-1/4" and 3-1/2" SDL bars are available for the 1" glaze option in smooth finishes to match the door's finish.



NEULITE SG10(79") & SG11(95") 1-1/4" SDL



NEULITE SG10(79") & SG11(95") 3-1/2" SDL



1-1/4" SDL NSG1A-SG



3-1/2" SDL NSG1B-SG






OPEN & BEADED

NARROW ITE



WGNL OAK WOODGRAIN 31 3/4, 33 3/4, 35 3/4 X 79, 95



SGNL SMOOTH WHITE 31 3/4, 33 3/4, 35 3/4 X 79, 95

 $^{^{\}star}$ Sidelite options available. Refer to p. 47





NEW SHAKER MODELS

4 []



SG4L SMOOTH WHITE 31 3/4, 33 3/4, 35 3/4 X 79



OPEN BEADING

 $^{^{\}ast}\,\text{4}$ snap-on one-piece frames are included with the product purchase.

^{*} Sidelite options available. Refer to p. 47

8FT 2 PANEL WITH MATCHING SIDEL

BRUSH STROKE

A new contemporary collection featuring a distinctive brush stroke grain that can be easily painted or stained. Built using the same superior performance components, each brush stroke collection door possesses the strength and durability that one can expect from all other Richersons' fiberglass doors.



BW29 31 ¾, 33 ¾, 35 ¾ X 95



BS29 11 ¾, 13 ¾ X 95



BRUSH STROKE DETAIL

^{*} Product in BC comes in white colour.





CLASSIC COLLECTION

WOODGRAIN

6'8 OAK SERIES

The strength of fiberglass with the beauty and warmth of wood and the highest standard of performance. Stain or paint these fiberglass doors to achieve your individual look.



WG66 33 ³/₄, 35³/₄ X 79



WG49 31 ³/₄, 33 ³/₄, 35³/₄ X 79



WG25 31 ³/₄, 33 ³/₄, 35³/₄ X 79



WG68 31 ³/₄, 33 ³/₄, 35³/₄ X 79



WGF0 35¾ X 79



WGOO 29 ³/₄, 31 ³/₄, 33 ³/₄, 35³/₄, 41 ³/₄ X 79



8'O OAK SERIES



WG01 29 ³/₄, 31 ³/₄, 33 ³/₄, 35³/₄, 41³/₄ X 95



WG37 31 ³/₄, 33 ³/₄, 35³/₄ X 95



WG18 29 ³/₄, 31 ³/₄, 33 ³/₄, 35³/₄ X 95



WGNL 35 ¾, 41¾ X 95



WGF1 35 ³/₄, 41³/₄ X 95



CLASSIC COLLECTION

SMOOTH WHITE

The Designer Arch smooth white fiberglass door combines pre-pigmented door skins with composite stiles and rails, leaving no exposed wood. The maintenance-free door can accept a wide array of paint colours and carries a 25 year limited manufacturer's warranty.



SG00 29 ¾, 31 ¾, 33 ¾, 35¾, 41 ¾ X 79



SG2F 31 ³/₄, 33 ³/₄, 35³/₄ X 79



SG25 31 ³/₄, 33 ³/₄, 35³/₄ X 79




SG46 31 ³/₄, 33 ³/₄, 35³/₄ X 79



SG49 31 ³/₄, 33 ³/₄, 35³/₄ X 79



SG68 31 ³/₄, 33 ³/₄, 35³/₄ X 79




CLASSIC COLLECTION

SMOOTH WHITE

8'0 SMOOTH WHITE



SGO1 29 ³/₄, 31 ³/₄, 33 ³/₄, 35³/₄ X 95



SG18 29 ³/₄, 31 ³/₄, 33 ³/₄, 35³/₄ X 95

^{*} Sidelite options available. Refer to p. 50

COMPOSITE

JAMBS & ACCESSORIES

Maintenance-free smooth white or woodgrain composite offers all the strength and convenience of wood with enhanced properties, providing a moisture and damage resistant product suited for the Canadian climate.

Though machined with the same process as traditional wood door frames, solid composite provides twice the holding power of wood. While similar door frames may crack or bow under the intense cycle of the Canadian climate, Nan Ya's composite door frames have proven to stand proud against the test of time.

Research shows that in most forced entry situations, door system failure lies within the frame, not the door slab. Our composite frame will not splinter or crack, providing a virtually indestructible product and reducing forced entry concerns.

Nan Ya's premium composite frames — an innovative alternative to traditional wood frame construction.

- Textured woodgrain or pre-pigmented smooth white frame components are a blend of PVC and wood fiber composite substrate.
- · Solid composite provides twice the holding power of wood.
- · Will not discolour, absorb moisture, splinter, or rot.
- Textured woodgrain composite components have a realistic rich appearance requiring paint or stain.
- · Jamb can be painted or stained to your requirements.











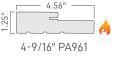
0ak

Smooth White

Mahogany

Exterior Entry Door Frame System

Jambs












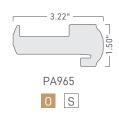




Extension/Moldings



Astragal/Mullions



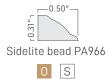
Brickmold & Components




















FIBERGLASS

DOOR SLABS

Specifically designed to withstand the harsh Canadian climate.



Exceptional Security

Our full length steel reinforced wood lock block offers exceptional security while allowing a range of hardware mounting options.

Energy Efficiency

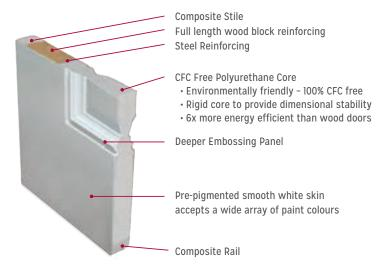
Filled with an insulating core of 100% CFC-free polyurethane foam, providing an excellent R rating, while bonding the two door skins together.

Performance

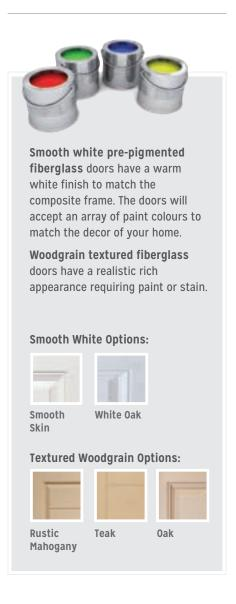
Rigid structure prevents bowing and warping in extreme temperatures. The fiberglass skins are resistant to dents, dings, splintering, and corrosion.

Completely Waterproof

Our full length composite stiles and rails provide complete waterproofing for the door's insulation. These stiles will not splinter like wood or delaminate like steel.



Limited Manufacturer's YEAR Warranty



OPEN & BEADED DESIGNS

vs STANDARD PANEL DESIGN

FLUSH GLAZED DESIGNS

1/2, 3/4, Narrow & Full Lite

Open and beaded fiberglass doors are designed to incorporate glass directly into the slab providing sleek lines to give the perception of a more enhanced viewing area. The pre-pigmented smooth white or oak woodgrain slab is consistent from door edge to glass. This product line can also be manufactured with glass installed during the assembly process.



OPEN & BEADED DEISGN INTEGRATED FLUSH GLAZED GLASS FRAME



STANDARD PANEL DESIGN
TRADITIONAL PROFILE FRAME



STANDARD VIEW



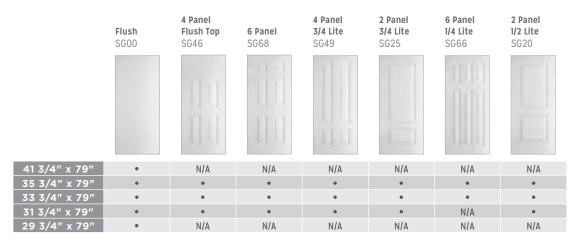
FULL VIEW

Full View (Large Glass)

In addition to the features of the Standard Full Lite View, this option provides an additional 1 1/4" in width and 3" in height — an increase of 20% to your viewing area.



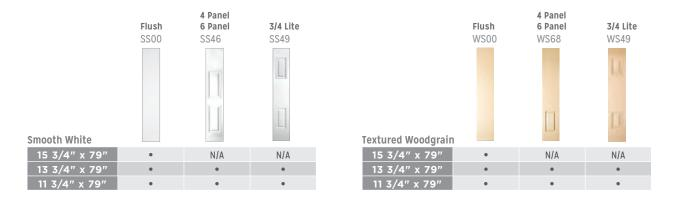
SMOOTH WHITE SLABS



WG00/ WG34/ WG68/ WG49/ WG25/ WG66/ WG6F/ WGF0 TEXTURED OAK WOODGRAIN SLABS



SIDELITES (MATCHING SLABS ARE LISTED)



OPEN & BEADED



Designer Smooth White Designer Oak Neulite 3/4 Lite Smooth 4 Lite Narrow Lite One Lite **Narrow Lite** SG10/SG11 SG4L SGNL WG12/WG18 WG27 WGNL 41 3/4" x 79" N/A N/A N/A 35 3/4" x 79" 33 3/4" x 79" 31 3/4" x 79" 41 3/4" x 95" N/A N/A 35 3/4" x 95" N/A N/A 33 3/4" x 95" N/A N/A 31 3/4" x 95" N/A N/A





22" x 64"

2/6 (29 3/4" x 79")

SG1026, WG1226

20" x 64"

SIDELITES (MATCHING SLABS ARE LISTED)

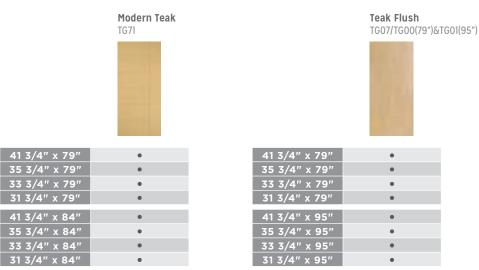
	Neulite Smooth SS10/SS11	Standard Glass WS12	3/4 Lite WS27
13 3/4" x 79"	•	•	•
13 3/4" x 95"	•	•	N/A

CRAFTSMAN COLLECTION





TEAK COLLECTION



^{* 7}ft Products in BC are 83" height

RUSTIC MAHOGANY



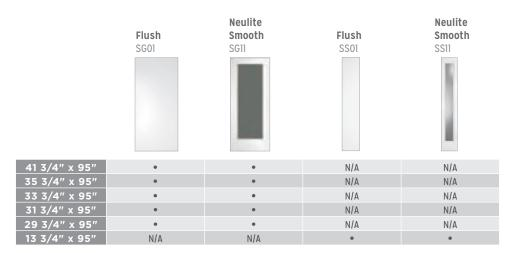
BRUSH STROKE COLLECTION



st For glass options (Low-E, Translucent & Mini-Blinds), please consult the program offering.



SMOOTH WHITE SLABS



TEXTURED OAK WOODGRAIN SLABS





LANGLEY

Richersons Distribution

www.richersonsdoors.com T 1.604.882.1080 F 1.604.882.1086

CAL GARY

West Four Distribution

www.westfourdistribution.com T 1.833.512.0666 F 1.403.204.7665

SASKATOON

West Four Distribution

www.westfourdistribution.com T 1.833.512.0666 F 1.306.934.7644

WINNIPFG

West Four Distribution

www.westfourdistribution.com T 1.833.512.0666 F 1.204.594.0201

TORONTO

Richersons Distribution

www.richersonsdoors.com T 1.905.731.5627 F 1.905.731.5626







